





ISM/PRN/037/2025-26

May 6, 2025

CIRCULAR TO THE PARENTS OF CLASS X AND XII (2024-25 BATCH) on DIGILOCKER ACCOUNT

Dear Parents,

Greetings from Indian School Muscat!

You are aware that CBSE in collaboration with NeGD has been opening Digi locker accounts for Class X and XII students every year. CBSE is providing Six digit Access Code for activating Students' Digilocker accounts. After the activation of Digilocker accounts, Students can access their digital Academic Documents (Mark sheet cum Certificates & Migration Certificates) under the 'issued Documents' section. The Digilocker access code and the user Manuel will be sent to students by the class teacher.

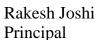
The result of Board Exam-2025 is under preparation and it will be declared soon. The students of foreign schools can access their Digilocker academic documents via Digilocker in following ways.

By visiting the portal https://results.digilocker.gov.in/
By creating a ticket on https://nad-support.digilocker.gov.in/ with the category "CBSE International Student 2025".

For any issues regarding DigiLocker Account activation student may refer to the following link: https://nad support.digilocker.gov.in

(Mention Subject: DigiLocker account activation issue for CBSE-2025 X & XII)

Kind regards,



























User Manual

(For Students of CBSE affiliated schools Abroad)

Stepwise User guide to access Class X and XII

Marksheets cum Certificate & Migration Certificate

after the declaration of result.

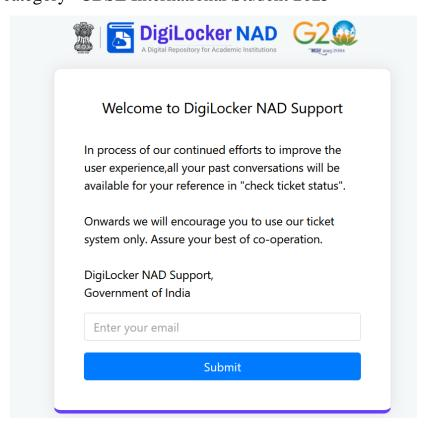




Guidelines for students outside India

CBSE in technical collaboration with DIC/NeGD, Digilocker access has also been extended to the students of CBSE affiliated schools abroad. CBSE-2025 students outside India can access their digital marksheets and certificates in the following two ways via DigiLocker after declaration of results:

Option 1: By visiting the portal https://results.digilocker.gov.in/
Option 2: By creating a ticket on https://nad-support.digilocker.gov.in/ with the category "CBSE International Student 2025"



The various options mentioned are explained below:

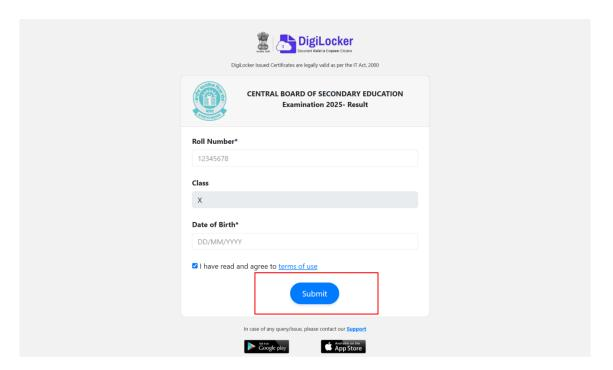
Option 1: Follow the steps to access the mark sheet and certificate via portal

A. Visit https://results.digilocker.gov.in/

> Enter the required details

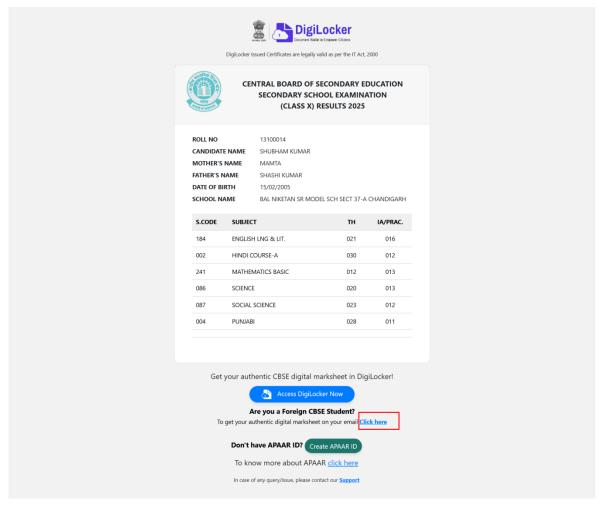


> Click on **Submit** as shown in the schreenshot below



- B. You can see your result as shown below.
 - ➤ Go to the footer as shown in the screenshot and click on the tab 'Click here'





C. Enter your Roll Number, Date of Birth, Phone Number and Email ID then click on 'Submit'.

Digit.Cocker Issued Certificates are legally valid as per the IT Act, 2000
Foreign students get CBSE 2025 result on your email
Roll Number*(12345678)
х
Date of Birth* (DD/MM/YYYY)
Phone Number* (xxxxxxxxxxx)
Email ID*
☑ I have read and agree to terms of use Submit
Unauthorized attempts to access, information on DigiLocker are strictly prohibited and is punishable under section 43, 66 of the Indian Information Technology ACT, 2000
In case of any query/issue, please contact our <u>Support</u> **Coogle play **Coogle play

D. Your digital mark sheet will then be sent to your email address.



Option 3: Students can access the mark sheet and certificate by creating a ticket on https://nad-support.digilocker.gov.in/ with the category "CBSE International Student 2025".

